

PRODUCT SPECIFICATION

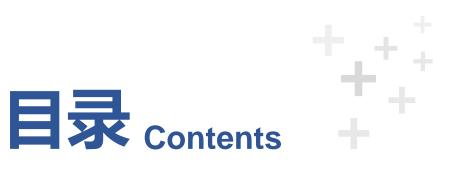
LCD Display Multimedia Player

HD-3566B

V1.1

Shenzhen Huidu Technology Co., Ltd.





01	Chapter 1 Product Overview 3 I . Overview 3 П. Features 3
02	Chapter 2 Product Specifications 4 I . Basic Parameters 4 1. Hardware Parameters 4 2. Software Parameters 5 II. Product Size Specifications 6 III. Product Interface Diagram 6 IV. Interface parameter description 7 1. PWR / DC (power input) Interface 7 2. HDMI Output 7 3. LAN Port 7 4. Audio Interface and Reset Control 8 5. TF Card Slot 8 6. SIM Card Slot (Optional) 8 7. OTG Port 9 8. USB Port 9 9. 4G Antenna Port (Optional) 9 10. Wi-Fi Antenna Port 10 11. IR Receiver Port 10
03	Chapter 3 Communication Methods····································
M	Chapter 4 Product Appearance14



Chapter 1 Product Overview

I. Overview

HD-3566B is a well-built all-in-one LCD Android smart play box, using Rockchip RK3566 quad-core chip solution, equipped with Android 11.0 system, main frequency up to 1.8GHz, with super performance. Using Mali-G52 GPU, support 4K/H.265 hard decoding, 1080P video decoding. Supports U-disk, TF card, Wi-Fi, network port and other interfaces, making the product more versatile, and is widely used in intelligent control fields such as advertising machines, interactive all-in-one machines, security, medical care, transportation, finance, industrial control, etc. Due to its hardware platform and Android intelligent features, it can be used on the smart terminal motherboard when human-computer interaction or network device interaction is required, which can be your best choice.

■. Features

- High performance. RK3566 chip adopts quad-core ARM Cortex-A55 architecture, the main frequency can be as high as 1.8GHz, compared with common single-core, dual-core and quad-core solutions on the market. A qualitative leap in performance, capable of playing various formats of high-definition video screens, and capable of handling complex interactive operations
- High stability. The RK3566 Android integrated board adds its own unique technology to the hardware and software to ensure the stability of the product, so that the final product can be unattended for 7*24 hours.
- High integration. integrates functions such as Ethernet, Wi-Fi, power amplifier, TF expansion card, USB expansion port, HDMI, etc., which greatly simplifies the installation of the whole machine.
- High definition. Supports LCD display screens with HDMI interface, and supports cropping screens of various sizes and resolutions.

HD-3566B







Chapter 2 Product Specifications

I . Basic parameters

1. Hardware Parameters

Hardware specifications			
CPU	RK3566, Quad-core, the highest frequency 1.8GHz		
GPU	Mali-G52 GPU supports OpenGL ES 1.1/2.0/3.2, OpenCL 2.0 and Vulkan 1.1		
RAM	DDR3, default 2GB (optional 4GB)		
Built-in storage capacity	eMMC 16GB (32 GB) TF Card expansion (can be used to expand SSD)		
Connection	Support RJ45 100M Ethernet port and Ethernet. Equipped with 2.4G Wi-Fi and Wi-Fi 802.11b / g / n protocol.		
Image rotation	Support 0 degree, 90 degree, 180 degree, 270 degree manual rotation		
Display interface	1 HDMI output		
Audio	Support standard left & right channel line output		
RTC	Built-in real-time clock function		
USB	1USB-2.0 HOST, 1 USB2.0 or OTG		
LED	1*power status LED(green),1*system LED(green blinking in default)		
Button	1 * Recovery button		
Power Adapter	Input: AC100-240V.50-60Hz, output: DC12V 1.5A (Requires that the surge voltage is less than 18V and the ripple voltage is less than 100mV)		
Storage Humid	10% ~ 90% RH		
Storage Temp	-40°C~70°C		
Work Temp	-20°C~70°C		



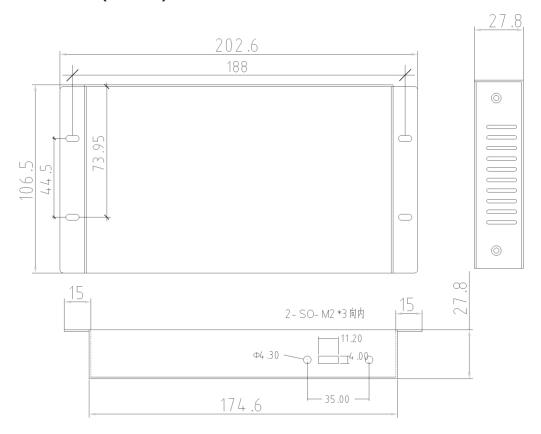
2. Software Parameters

Software specifications			
Operating system	Android 11.0		
Audio	MP3, WMA, WAV, APE, FLAC, AAC, OGG, M4A, 3GPP, etc.		
Video	Support H.265, VP8, MAV, WMV, AVS, H.263, MPEG4 and other video formats 1080P multi-video decoding		
Image	Support various picture formats such as JPG, BMP, PNG		
System comes with application software	APK installer, email, calculator, browser, recorder, calendar, settings, clock, video player, search, contacts, gallery, download, camera, music, explorer, etc.		
Language	support multi-language		
Typewriting	Standard Android keyboard, optional third-party input method		
	The original ecological Android system, open root permissions, can be customized product development		
	Real-time remote monitoring, self-recovery of system crash, 7 * 24 hours unattended		
System Management	Support OTA remote upgrade; support U-disk upgrade		
	Support boot animation definition		
	Support server / standalone mode switch		
	Support Wi-Fi hotspot		
System watchdog	Support software watchdog		




II. Product size specifications

Side interface size (boxed)



Ⅲ. Product Interface Diagram





IV. Interface parameter description

1、PWR/DC (power input) interface

12V DC power supply is used to supply power to the board subsystem only from the DC socket and power Socket.



2. HDMI Output

Connect to the LCD screen for program display



3, LAN Port

Connect to the Internet/LAN to realize Internet remote cluster management and LAN cluster management.





4. Audio Interface and Reset Control

- 1. Standard 3.5mm dual-channel audio interface, which can be directly connected to low- power speakers or amplifiers.
- 2. The reset hole is hidden in the audio port. Long press with a long reset needle to restore the factory settings.



5、TF Card Slot

Insert the TF card to update the program content.



6, SIM Card Slot (Optional)

Install the 4G mobile phone card interface, and realize remote cluster management after connecting to the Internet (4G module needs to be installed, 4G module is not standard configuration, according to user needs to install before leaving the factory).





7, OTG Port

Upgrade firmware and other functions, the box can be customized as a USB interface through jumpers before assembly.



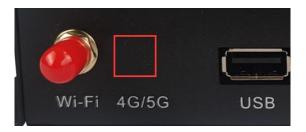
8、USB Port

Insert the U disk to update the program of the display screen. One of the USB interfaces can be switched to OTG or USB interface through jumpers (OTG and USB need to be set before the factory).



9, 4G Antenna Port (Optional)

Connect 4G antenna to enhance 4G signal. (Non-standard interface, closed by default)





10、Wi-Fi Antenna Port

Connect Wi-Fi antenna to enhance Wi-Fi signal.



11、IR Receiver Port


Receiving remote control signal, setting and programs switching.





Chapter 3 Communication Methods

I . Update Programs by Wi-Fi



Mobile APP-"LedArt" download

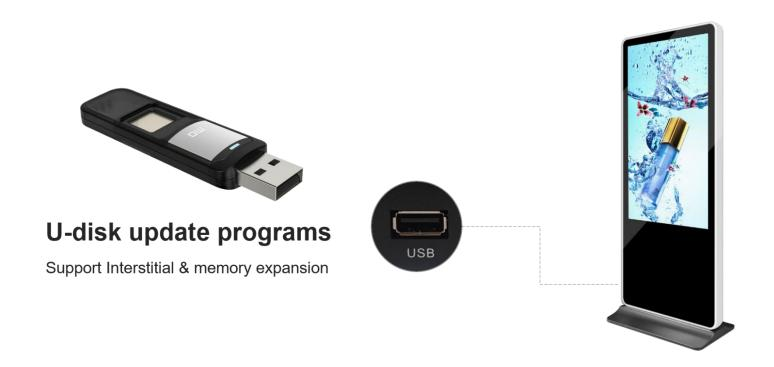
Search and download "LedArt" in major mobile phone application markets, or scan the following QR code to download and install



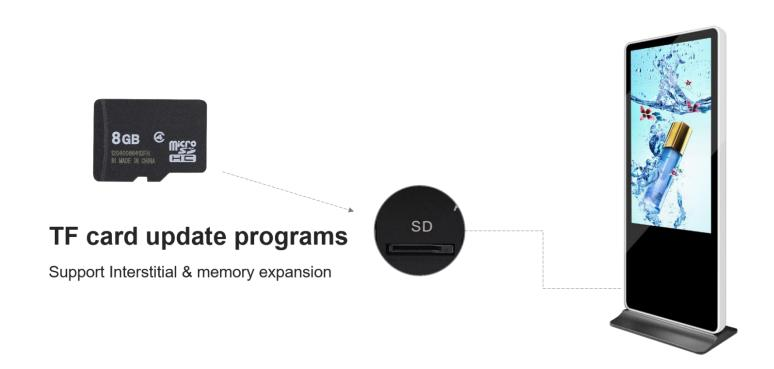
QR code download



II. Update Program with U-disk

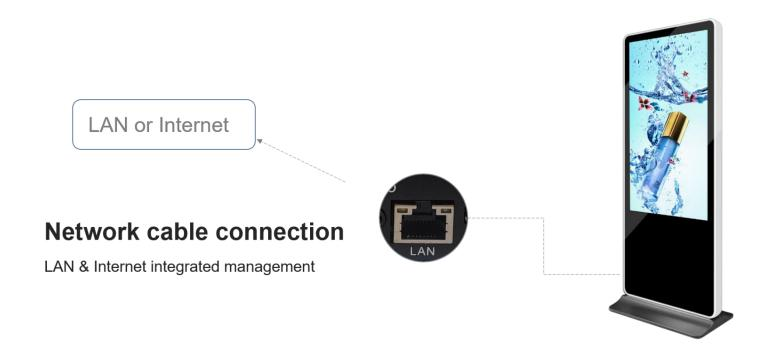


Ⅲ. Update Program by TF Card






IV. Update Programs with LAN



V. Update Programs by the Internet





Chapter 4 Product Appearance







Note:

- 1. The 4G module is an optional accessory, installed in the playback box before leaving the factory;
- 2. Non-standard features, the picture of the specification may be slightly different from the actual product, if you have any questions, please contact Huidu Technology for confirmation;