



# **Product Specifications**

## Full Color Asynchronous Control Card

HD-C16C

V1.0

Shenzhen Huidu Technology Co., Ltd



### **1. System Overview**

HD-C16C Full Color Asynchronous Controller System is a LED control system that supports mobile APP wireless management, Web-based cloud remote control, relay function for remote switch on/off power supply and 60Hz frame HD video image output and it support 204,800 pixels control capacity.

Supported computer software *HDPlayer*, mobile phone control software *LedArt* and *HD Cloud Platform*.

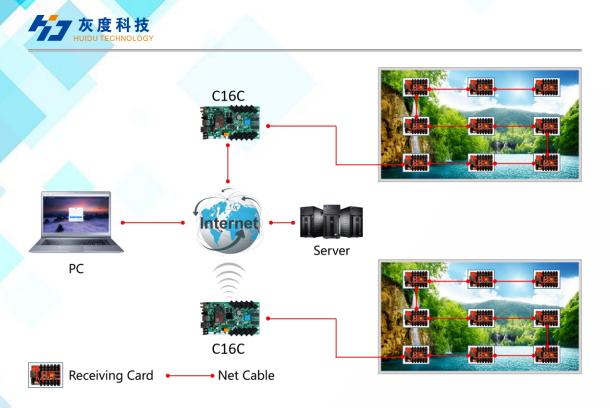
HD-C16C integrated sending card and receiving card function, can single cassette with small screen, can also add HD-R series receiving card to control bigger screen.

Product	Туре	Functions		
Async controller Card	HD-C16C	Asynchronous core control panel, with storage capabilities, can be connected to the screen modules, with 10 lines HUB75E port.		
<b>Receiving Card</b>	R Series	Connected with screen, Showing program in Screen.		
Control Software	HDPlayer	Screen parameters setting, edit & send program etc.		

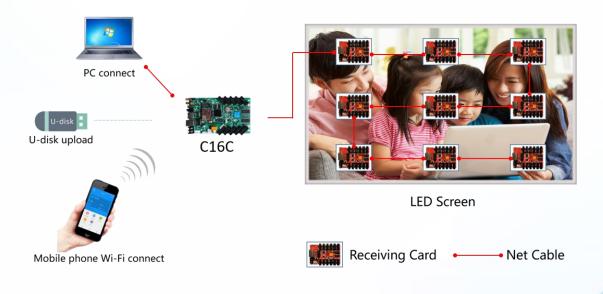
#### **Controlling System Configuration**

#### **2.** Control Mode

 Internet unified management: The player box can be connected to the Internet through 4G (optional), network cable connection, or Wi-Fi Bridge.



2. Asynchronous one-to-one control: Update programs by network cable connections, Wi-Fi connections or USB flash drives. LAN (cluster) control can access to the LAN network through network cable connection or Wi-Fi Bridge.



#### **3. Product Features**

- Control Range: **204,800** pixels (640\*320).
- ▶ 4GB memory, support expending memory by U-disk.
- Support HD video hardware decoding, 60Hz frame rate output.



- Support widest 8192 pixels, Highest 1024 pixels.
- No need set IP address, it could be identified by controller ID automatically.
- > Unified management of more LED display through Internet or LAN.
- Equipped with Wi-Fi function, Mobile APP management directly.
- Equipped with 3.5mm standard audio interface output.
- Meanwhile support to add 4G networking module connect to Internet (Optional).
- Equipped with 10 lines HUB75E port, can be used for one receiving card.
- > Equipped with 1 group of relay module, support switch on/off power supply directly remotely.

## 4. System Function List

Function	Parameters				
Module type	Compatible with indoor and outdoor full color and single color module				
	Support conventional chip and mainstream PWM chip				
Scan Mode	Static to 1/64 scan mode				
Control Range	640*320, widest 8192, highest 1024				
Gray Scale	256-65536				
Basic functions	Video, Pictures, Gif, Text, office, Clocks, Timing etc. Remote, Temperature, Humidity, Brightness etc.				
Video format	<ul> <li>Support 1080P HD video hardware decoding, direct transmission, without transcoding waiting.</li> <li>60Hz frame frequency output;</li> <li>AVI, WMV, MP4, 3GP, ASF, MPG, FLV, F4V, MKV, MOV, DAT, VOB,</li> </ul>				
Image Format	TRP, TS, WEBM, etc. Support BMP, GIF, JPG, PNG, PBM, PGM, PPM, XPM, XBM etc.				
Text	Text editing, Image, Word, Txt, Rtf, Html etc.				
Document	DOC, DOCX, XLSX, XLS, PPT, PPTX etc. Office2007Document format.				

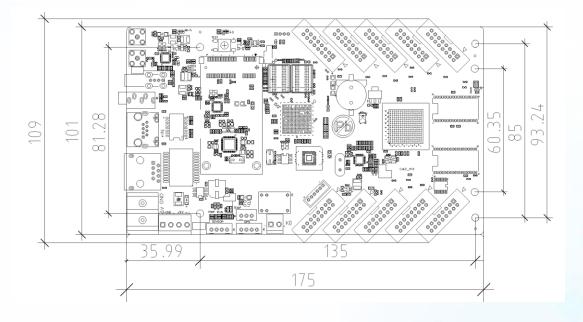
Shenzhen Huidu Technology Co., Ltd



Time	Classic Analog clock, digital clock and of clock with image background.		
Audio output	Double track stereo audio output.		
Memory	4GB Flash memory; Indefinite expanding of U-disk memory.		
Communication	Ethernet LAN port, 4G network (optional), Wi-Fi, USB.		
Working Temperature	-20°C-80°C		
Port	INPUTS: 5V DC*1, 100 Mbps RJ45*1, USB 2.0*1, test button*1, sensor port*1, GPS port*1. OUT:1Gbps RJ45*1, AUDIO*1		
Power	8W		


# 5. Dimension Chart

HD- C16C dimension chart follow:





# 6. Interface Description



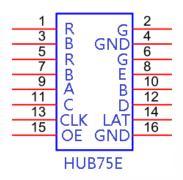
- 1. Power Supply port: connected 5V DC power supply.
- 2. Output network port: 1Gbps network port, connect to receiving card.
- 3. Input Network port: Connect to PC or router.
- 4. Audio output port: support standard two-track stereo output.
- 5. USB port: connected to USB device, e.g. U-disk, Mobile hard disk etc.
- 6. Wi-Fi antenna connection port: connect with external Wi-Fi antenna.
- 7. 4G network antenna connection port: connect with external 4G antenna (Optional).
- 8. Test button: LED screen burn-in test
- 9. 4G indicator light: display 4G network status.
- 10. Mini PCIE port: connect with 4G networking module for cloud control (Optional).
- 11. Display indicator light: working status is Flicking.
- 12. HUB75E port: connect to LED modules with flat cable.
- 13. Reserved interface, no definition.
- 14. Temp sensor connection port: connect to temperature sensor and show the real-time value.
- 15. Relay control connection port: the power supply connection port of the relay
- 16. GPS port: connected GPS module.
- 17. Sensor port: connect S108 and S208 sensor kit.



- 18. Controller working state indicator light: PWR is Power lamp for status of power supply, when working normally, the lamp is always on, RUN is running lamp, when working normally, the lamp will be blinking.
- **19**. Fool-proof power interface: 5V DC power interface, with fool-proof design, with the same function as the "1" 5V DC terminal.

#### 7. Interface Definition

Onboard 10 HUB75E port (2\*8pin)



#### 8. Basic Parameters

	Minimum	Typical	Maximum	
Rated voltage(V)	4.2	5.0	5.5	
Storage temperature(°C)	-40	25	105	
Work environment temperature(°C)	-40	25	80	
Work environment humidity (%)	0.0	30	95	
Net weight (kg)	0.12			
Certificate	CE, FCC, RoHS			

#### Precaution

- 1) To ensure that the control card is stored during normal operation, make sure the battery on the control card is not loose,
- In order to ensure the long-term stable operation of the system; please use the standard 5V power supply voltage.