



# **Product Specifications**

Receiving card

HD-R712

V1.0

Shenzhen Huidu Technology Co., Ltd

www.huidu.cn

1



# 1. Overview

R712 is an LED display receiving card that supports both synchronous and asynchronous control system, no need HUB adapter board. It is equipped with 12\*HUB75E interface onboard, with a good stability, the maximum loading capacity is 131,072 pixels.

#### 2. Parameters

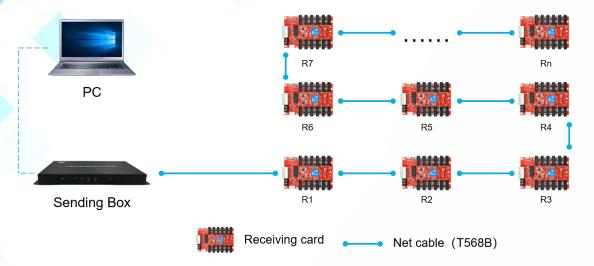
Features	Parameters			
With sending	Dual-mode sending box, Asynchronous sending card,			
card	Synchronous sending card, Video processor of VP series.			
Module type	Compatible with all common IC module, supported most PWM IC module.			
Scan mode	Supports any scanning method from static to 1/128 scan			
Communication method	Gigabit Ethernet			
Control range	Maximum loading capacity: 131,072 pixels (256*512) Recommended loading capacity: conventional chip 128*768 pixels, PWM chip 256*512pixels Note: The actual loading capacity is related to the number of HUB ports/module resolution.			
Multi-card connection	Receiving card can be put in any sequence			
Gray scale	256~65536			
Smart setting	A few simple steps to complete the smart settings, through the screen layout can be set to go with any alignment of the screen unit board			
Test functions	Receiving card integrated screen test function, Test display brightness uniformity and display module flatness.			
Communication distance	Super Cat5, Cat6 network cable within 80 meters			
Port	DC 5V Power*2, Gbps Ethernet port*2, HUB75E*12			
Input voltage	4.0V-5.5V			
Power	5W			

www.huidu.cn

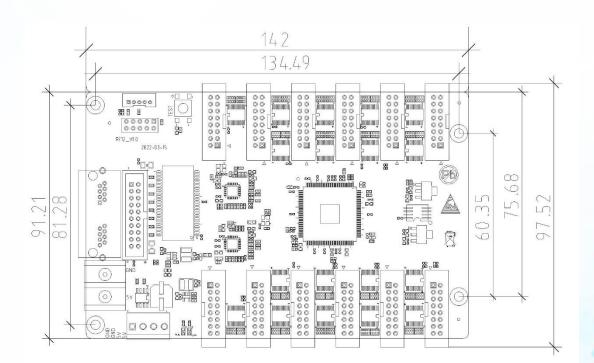


# 3. Connection Method

Connection diagram of connecting R712 with display player box:

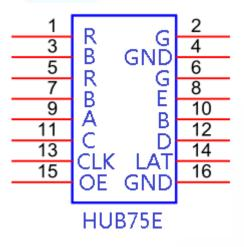


#### 4. Dimensions






## 5. Interface Definition



### 6. Appearance Description



(1): Test button, used to test display brightness uniformity and display module flatness.

(2): Work indicator, D1 flashes to indicate that the control card is running normally.D2 flashes quickly to indicate that Gigabit has been recognized and data is being received.

www.huidu.cn

4



③: Gigabit Ethernet port, used to connect the sending card or receiving card, the same two network ports are interchangeable.

- (4): Power interface, can be accessed with  $4.0V \sim 5.5V$  DC voltage.
- (5): Power interface, can be accessed with  $4.0V \sim 5.5V$  DC voltage.
- (6): HUB75Eport, connect to the LED modules

#### 7. Technical Parameters

	Minimum	Typical	Maximum	
<b>Rated voltage(V)</b>	4.0	5.0	5.5	
Storage temperature(°C)	-40	25	105	
Work environment temperature(°C)	-40	25	80	
Work environment humidity (%)	0.0	30	95	
Net weight (g)	91			
Certificate	CE, FCC, RoHS			

#### Precautions

1) ensure the system long-term stable running, please keep to use the standard 5V power supply voltage.

2) Different production batches, color appearance and labels may be different.